





# Preliminary results of the pilot to measure Illicit Financial Flows in Latin America





# Sustainable Development Goals

The Sustainable Development Goals (SDGs) are 17 global targets endorsed by the United Nations General Assembly in 2015 for the year 2030.

The SDGs are the blueprint for a better and more sustainable future for all.










































# Indicator 16.4.1 of the 2030 Agenda

#### **Goal 16:**

Promote peaceful and inclusive societies for sustainable development, provide access to justice for all and build effective, accountable and inclusive institutions at all levels

#### **Target 16.4.:**

By 2030, significantly reduce illicit financial and arms flows, strengthen the recovery and return of stolen assets and combat all forms of organized crime

#### **Indicator 16.4.1:**

Total **value** of inward and outward **illicit financial flows** (in current United States dollars)







## **Conceptual framework**








CONCEPTUAL FRAMEWORK FOR THE STATISTICAL MEASUREMENT OF ILLICIT FINANCIAL FLOWS

October 2020



- Statistical definition of IFFs and concepts to enable their measurement.
- The custodian agencies (UNCTAD and UNODC) developed common statistical definitions and methods for measuring different types of IFFs in one indicator.
- It identifies different types of IFFs and lays out a framework based on existing statistical definitions, classifications and methodologies, in line with the System of National Accounts (SNA) and the balance of payments.







#### IFFs from illegal markets/activities

#### Illegal markets

- Drug trafficking
- Firearm trafficking
- Illegal mining
- Smuggling of migrants
- Smuggling of goods
- Wildlife trafficking
- ...

#### Corruption

- Bribery
- Embezzlement
- Abuse of functions
- Trading in influence
- Illicit enrichment
- Other acts of corruption

# Exploitation-type and terrorism financing

- Kidnapping
- Slavery and exploitation
- Trafficking in persons
- Sexual exploitation
- Extortion
- Robbery
- Burglary
- Theft
- Financing of terrorism







# The statistical framework for measuring IFFs

#### **INCOME GENERATION**



- Economic operations carried out along the value chain of the illicit market studied.
- Production, import and export of illicit goods
- Purchase/sale of intermediate goods and services

#### **INCOME MANAGEMENT**



- Economic operations that generate investment and consumption in countries other than where the illicit income was generated.
- Consumption and investment patterns of the key actors in the market studied







IFF

# Methodology overview: the drug supply chain

ORIGIN COUNTRY		
ILLICIT INTERME	DIATE COSTS	
NATIONAL COSTS	IMPORTS	
<ul><li>Transportation</li><li>Bribery</li><li>Protection (security)</li></ul>	<ul> <li>Chemical inputs (processing drugs)</li> </ul>	

NET ILLICIT INCOME		
NATIONAL EARNINGS	EXPORTS	
<ul> <li>Wholesale and retail drug sales</li> </ul>	<ul> <li>International wholesale drug sales</li> </ul>	

TRANSIT COUNTRY			
ILLICIT INTERMEDIATE COSTS			
NATIONAL COSTS	IMPORTS		
<ul><li>Transportation</li><li>Bribery</li><li>Protection (security)</li></ul>	• Drugs		
NET ILLICIT INCOME			
110111	5\/D 0 D T 0		

(0000000)		
NET ILLICIT INCOME		
NATIONAL EARNINGS	EXPORTS	
Wholesale and retail drug sales	<ul> <li>International wholesale drug sales</li> </ul>	

IFF

<b>DESTINATION COUNTRY</b>		
ILLICIT INTERMEDIATE COSTS		
IMPORTS		
• Drugs		

NET ILLICIT INCOME		
NATIONAL EARNINGS	EXPORTS	
<ul> <li>Wholesale and retail drug sales</li> </ul>	No export	





## Statistical Framework for measuring IFFs

#### **Key features:**

- Country-Level: Allows to measure IFFs at the level of countries (in line with SDG indicator framework)
- Disaggregated: separate estimates for each IFF type
- Comprehensive: Encompasses main types of illicit activities that cause IFFs
- Compatible: Aligned to established concepts and standards from economics and accounting







#### **Objective:**

Adapt the conceptual framework and test the methodology to measure IFFs

**Timeframe:** 2018-2020

#### Participating countries:

- Colombia
- Ecuador
- Mexico
- Peru

#### Illicit markets:

- Drugs
- Trafficking in persons
- Smuggling of migrants
- Illegal mining









### Technical regional meeting on the measurement of illicit financial flows

Date: November 20-22, 2018, Mexico City

**Objective:** Discuss and select illegal markets for the participating countries,

Participation: Seven countries and three international organizations participated.

**Result:** National work plans were developed and agreed to conduct pilot IFF measurement activities starting in 2019









# Preliminary results of Mexico: smuggling of migrants







# **Variables**

	SOURCE
Number of irregular migrants apprehended in Mexico (by nationality)	Ministry of the Interior of Mexico
<ul> <li>Number of irregular migrants apprehended by U.S. Border Patrol (by nationality)</li> </ul>	US Department of Homeland Security, US Border Patrol
Approximate % of irregular migrants who pay to cross Mexico	
<ul> <li>Approximate % of irregular migrants who pay to enter the U.S. irregularly</li> </ul>	Colegio de la Frontera Norte,     Migration Surveys on the Southern
Prices paid by irregular migrants to cross Mexico	and Northern Borders (EMIF)
Prices paid by irregular migrants to enter the United States illegally	





# **Formulas**

# of national irregular migrants

X

% who hired a smuggler

OUTWARD IFFs

\_ X

\$ fee

X

% earned by non resident smugglers



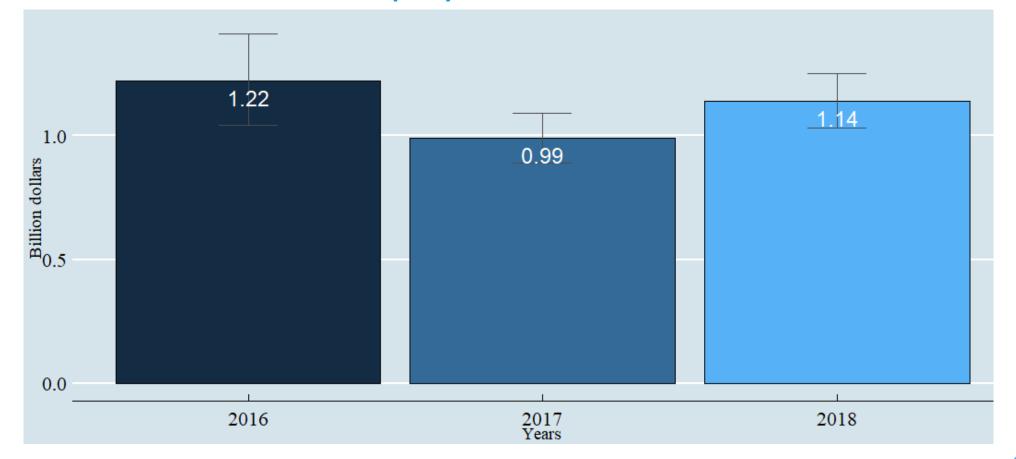




#### SoM: Estimated range of inward IFFs in billion USD (2015-2018):

MINIMUM	AVERAGE	MAXIMUM
0.99	1.12	1.25

## Inward IFFs per year in billion USD:









## SoM: Estimated range of outward IFFs in million USD (2015-2018):

MINIMUM	AVERAGE	MAXIMUM
7.75	10.86	15.37

#### Outward IFFs per year in million USD:









# Preliminary results in Mexico: drug trafficking







# **Variables**

VARIABLES	COLLECTED DATA	Sources
<b>Domestic production</b>	Areas under illicit crop cultivation	UNODC Annual Report
	Conversion factors	Questionnaires
<b>Domestic consumption</b>	Size of the 15-65 population (number of habitants)	UNODC, Ministry of Health of
Destination countries'	ination countries Annual prevalence rate (%)	
consumption	Quantity consumed per capita (milligram, gram)	
National seizures		UNODC Annual Report
<b>Destination countries</b>	Seized quantities (kg) and trafficking routes	Questionnaires, General Attorney Office of Mexico
seizures		
Prices	Domestic wholesale/retail prices	
	Destination countries' wholesale/retail prices	
Purity	Domestic wholesale/retail	
	Destination countries' wholesale/retail	





# **Formulas**

#### Supply-based model (heroin)

Exports x export prices

INWARD IFFs :

Where: Exports = Production – Seizures – Consumption

Demand-based model (cocaine, metamphetamine) (destination country's consumption + destination country's seizures)

X

producing country 's market share x prices



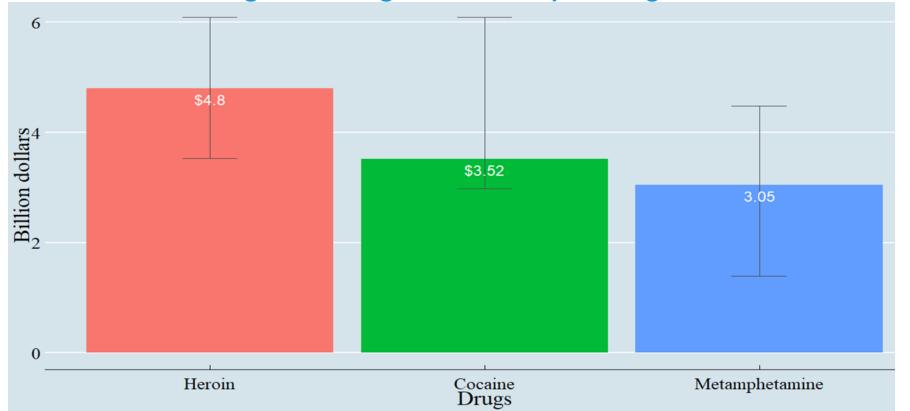




## Range of estimated inward IFFs from drug trafficking in Mexico, in billion USD

IFF TYPE	MINIMUM	AVERAGE	MAXIMUM
Inward IFFs	7.24	11.38	15.32
Outward IFFs (cocaine)	0.99	1.49	2.24

#### Estimated drug trafficking inward IFFs per drug, in billion USD:









#### **CHALLENGES**

# Methodological

 Adapt the methodology to the regional and national context as well as the specific ilicit market

# Cooperation

- Raise awareness about indicator 16.4
- Consider the diversity of the relevant institutions
- Institutional engagement

#### **Data collection**

- Scarcity
- Confidentiality

#### **BENEFITS**

#### **Data collection**

- Use data for something that has never been done before
- Identify data gaps

### **Increased capacity**

 Analytical capacities to understand how the markets work

## Partnership development

- Awareness on the importance of public policies to address IFFs
- Start dialogues between countries on measuring IFFs





# **Pilot Report**

The pilot report with the countries' results will be published during the first semester of 2021.







# Thank you for your attention

- salome.flores@un.org
- http://www.cdeunodc.inegi.org.mx/
- **CdE\_UNODC**
- f Centro de Excelencia (UNODC-INEGI)

